Deutsche Bank Structured Covered Bond Programme Cover Pool Report July, 07 2020



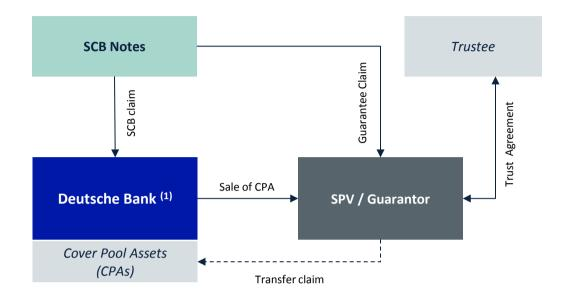
Cover Pool Reporting Deutsche Bank Structured Covered Bond Programme

Contents

Gene	ral Description of the Programme	3
Illustr	ration of the Cover Ratio Test	2
A)	Programme Information	5
A.: A.: A.: A.:	 Programme Overview Cover Ratio Test Deutsche Bank Ratings Liquidity Reserve Test Additional Overcollateralisation Requirements Concentration Limits 	5 6 6
B)	Cover Pool Assets	7
B.: B.:	 Key Information Asset & Liability Structure Cover Pool Asset Breakdown Geographic Distribution of Retail Loans 	7 8 9 12
C)	Events in Relation to the Guarantee	12
D)	Counterparty Details	13



General Description of the Programme



(1) Deutsche Bank AG acts as the issuer as well as a seller, with BHW Bausparkasse AG as a part of the Deutsche Bank Group also acting as a seller

Description of the Programme

Under the Programme Deutsche Bank AG as Issuer may issue Notes from time to time. The Guarantor guarantees the payment of interest and principal under the Notes pursuant to a Guarantee Agreement which is secured by the Cover Pool. The Cover Pool consists of Purchased Loan Receivables, Purchased Related Collateral and Eligible Investments as well as the amounts standing to the credit of the Guarantor Accounts. Recourse against the Guarantor under the Guarantee Agreement is limited to the Cover Pool.

Investor contact details

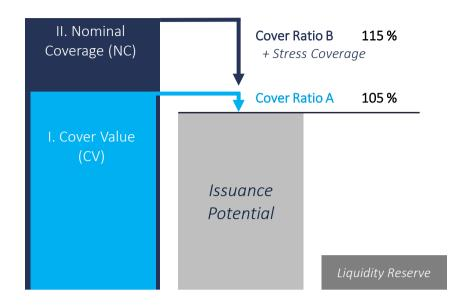
Deutsche Bank AG Treasury Deal Management Mail to: scb.alpspitze@db.com

Please read the prospectus:

This diagrammatic overview together with the description of the transaction structure and the cover ratio test appears for convenience only, does not display all relevant contractual relationships between the parties involved. The complete terms and conditions of this Financial Instrument are included in the respective Base Prospectus and in the Final Terms, copies of which and a history of published reports are available upon request and free of charge from Deutsche Bank AG, Taunusanlage 12, 60325 Frankfurt am Main, or can be downloaded from www.db.com/ir/en/structured-covered-bonds.



Illustration of the Cover Ratio Test



A contractual committed Cover Ratio Test, provides that ...

I. ... the Cover Value (CV) exceeds the Outstanding Programme Amount multiplied by the Cover Ratio A.

II. ... the **Nominal Coverage** exceeds the Outstanding Programme Amount multiplied by the **Cover** Ratio B, plus "Stress Coverage", including

- Overdue Amounts (if any),
- Concentration Excess Amounts (if any),
- Transfer Cost & Set-off Reserve (subject to Rating Trigger).

*Cover Value (CV) means such portion of the Cover Pool that qualifies pursuant to CRR as eligible collateral for covered bonds, in particular taking into account the LTV limits for residential (80%) and commercial (60%) mortgages.

Liquidity Reserve for 6 month coupon payments + expenses (subject to Rating Trigger).



A) Programme Information

A.1) Programme Overview

Covered Bonds				
Maximum Programme Amount	35.000.000.000	Outstanding Programme	2.310.000.000	
Maximum Programme Amount	33.000.000.000	Amount [a]		
		Thereof EUR	2.310.000.000	
		Thereof USD	0	
		Thereof GBP	0	

	Pool		
Cover Pool			3.470.495.111
Cover Value $[b] = [d] + [f]$			2.957.377.276
Cover Pool Asse	ets	Eligible Investm	ents
Nominal Amount [c]	3.470.495.111	Nominal Amount [e]	0
Cover Value [d]	2.957.377.276	Cover Value [f]	0

Rating of the Notes (Moody's / DBRS)		
Target Rating	Aa1 / AA	
Original Rating	Aa1 / AA	

Minimum OC Level		
Moody's	110,5%	
DBRS	not published	
Issuer Commitment	115,0%	

A.2) Cover Ratio Test

Outstanding Programme Amount [a]				
2.310.000.000				
Required Cover Ratio A [g]	105,0%	Required Cover Ratio B [h]	115,0%	
Minimum Cover Value $= [a] \times [g]$	2.425.500.000	Minimum Coverage $= [a] \times [h] + [z]$	2.656.500.000	
Available Cover Value [b]	2.957.377.276	Available Coverage [i] = [c] + [f]	3.470.495.111	
Over-collateralisation = [b] - [a]	647.377.276	Over-collateralisation = [i] - [a]	1.160.495.111	
Actual Cover Ratio A = [b] / [a]	128,0%	Actual Cover Ratio B = ([i] - [z]) / [a]	150,2%	
Cover Ratio Test 1		Cover Ratio Test 2		
Passed		Passed		
Overall Cover Ratio Test Result				
Passed				



A.3) Deutsche Bank Ratings

Moody's Counterparty Risk Assessment	A3
Moody's Deposits Rating	A3
DBRS Critical Obligations Rating	A(high)

A.4) Liquidity Reserve Test

Rating Trigger Test	>> No Stress Event Occurred<<
Liquidity Reserve Amount	0
Aggregate Volume of Liquidity Reserve Assets	0
Liqudity Reserve Test	Passed

A.5) Additional Overcollateralisation Requirements

Overdue Amount	0
Concentration Excess Amount	0
Seller Rating Trigger Test	>> No Stress Event Occurred<<
Set-Off Exposure Amount	0
Transfer Cost Reserve Amount	0
Total additional Overcollateralisation [z]	0

A.6) Concentration Limits

	Limit %	Actual %	Limit (EUR)	Actual (EUR)
Retail Loans				
>500k EUR Nominal	20,0%	13,6%		473.144.935
Secured by Retail-Commercial Properties	15,0%	12,1%		421.258.391
CRE Loans				
Total CRE Loans	25,0%	0,0%	2.500.000.000	0
Non-EUR	15,0%	0,0%	1.500.000.000	0
Secured by Hospitality Properties	7,0%	0,0%	750.000.000	0
Single loan >200mn EUR Nominal				0



B) **Cover Pool Assets**

Key Information B.1)

Cover Pool Assets				
Retail	Loans	CF	RE Loans	
Nominal Amount	3.470.495.111	Nominal Amount	0	
Cover Value	2.957.377.276	Cover Value	0	

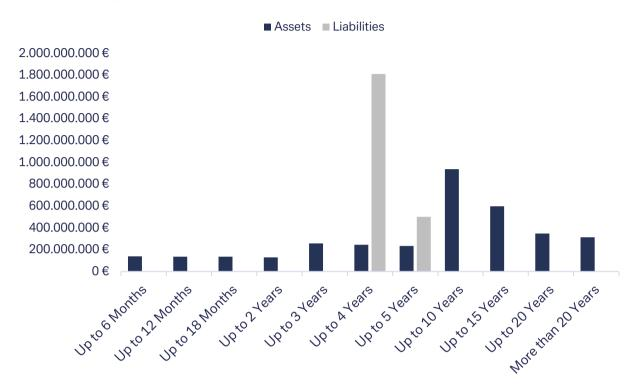
General Pool Ir	nformation
Number of Loans	39.901
Number of Borrowers	31.636
Number of Properties	34.005
Average Loan Amount	86.978
WA Seasoning (Months)	78,5
WA Remaining Time to Maturity CPA (Months)	196,9
WA Life CPA (Months)	107,1
WA LTLV	70,9
Maximum LTLV	300,0
Earliest Origination Date	09.12.1984
Latest Maturity Date	31.03.2060
% Loans to Employees of the Originator	0,0%
% Loans to Foreigners	0,3%

WA = Weighted Average LTLV = Loan-to-Lending-Value

CPA = Cover Pool Assets



B.2) Asset & Liability Structure



Maturity Struture			
Bucket	Assets	Liabilities	
Up to 6 Months	138.883.687	0	
Up to 12 Months	136.020.945	0	
Up to 18 Months	135.519.951	0	
Up to 2 Years	129.279.393	0	
Up to 3 Years	257.546.781	0	
Up to 4 Years	244.979.576	1.810.000.000	
Up to 5 Years	233.511.890	500.000.000	
Up to 10 Years	936.947.620	0	
Up to 15 Years	597.333.188	0	
Up to 20 Years	347.650.851	0	
More than 20 Years	312.821.231	0	

Asset & Liability Management				
Assets Liabiliti				
WA Remaining Time to Maturity (yrs)	16,4	3,33		
Floating Rate	74.823.738	0		
Fixed Rate	3.395.671.373	2.310.000.000		
% of floating Rate	2,2	0,0		
% of fixed Rate	97,8	100,0		
WA Coupon on fixed Rate (bps)	261	38		
WA Coupon on floating Rate (bps)	324			
WA Margin on floating Rate (bps)		0		
% of Assets with DPD > 90	0,0			



B.3) Cover Pool Asset Breakdown

	Retail	CRE	Total
Occupancy Type			
Buy to Let Loans	1.357.935.039	0	1.357.935.039
First Home	1.789.928.475	0	1.789.928.475
Other / No Data	34.446.972	0	34.446.972
Second Home / Holiday Home	288.184.625	0	288.184.625

Employment Type			
Employed	2.484.047.758	0	2.484.047.758
Unemployed	4.874.555	0	4.874.555
Self Employed	948.869.446	0	948.869.446
Other / No Data	32.703.353	0	32.703.353

Arrears			
< 30 Days	79.891	0	79.891
≥ 30 Days	0	0	0
≥ 60 Days	0	0	0
≥ 90 Days	0	0	0
≥ 180 Days	0	0	0
≥ 360 Days	0	0	0

Current LTLV Distribution			
LTLV ≤ 10%	64.980.502	0	64.980.502
LTLV ≤ 20%	159.749.774	0	159.749.774
LTLV ≤ 30%	251.775.393	0	251.775.393
LTLV ≤ 40%	324.201.960	0	324.201.960
LTLV ≤ 50%	402.035.276	0	402.035.276
LTLV ≤ 60%	382.491.402	0	382.491.402
LTLV ≤ 70%	373.818.293	0	373.818.293
LTLV ≤ 80%	343.908.797	0	343.908.797
LTLV ≤ 90%	288.477.164	0	288.477.164
LTLV ≤ 100%	227.397.761	0	227.397.761
LTLV ≤ 110%	181.749.606	0	181.749.606
LTLV > 110%	469.909.182	0	469.909.182



B.3) Cover Pool Asset Breakdown - continued

	Retail	CRE	Total
Currency			
EUR	3.470.495.111	0	3.470.495.111
GBP	0	0	0

Clustering by Loan Size			
0 to 50.000	462.878.025	0	462.878.025
50.000 to 80.000	482.504.440	0	482.504.440
80.001 to 100.000	336.918.014	0	336.918.014
100.001 to 120.000	277.187.953	0	277.187.953
120.001 to 140.000	246.529.598	0	246.529.598
Greater than 140.000	1.664.477.081	0	1.664.477.081

Seasoning in Years			
0 to 1	191.147.767	0	191.147.767
1 to 2	262.201.706	0	262.201.706
2 to 3	217.836.705	0	217.836.705
3 to 4	241.139.514	0	241.139.514
4 to 5	301.730.366	0	301.730.366
5 to 6	304.122.920	0	304.122.920
6 to 7	229.728.001	0	229.728.001
7 to 8	638.594.258	0	638.594.258
8 to 9	457.318.129	0	457.318.129
9 to 10	304.843.237	0	304.843.237
10 to 11	107.287.591	0	107.287.591
11 to 12	45.785.162	0	45.785.162
Greater than 12	168.759.754	0	168.759.754

Remaining Term in Years			
0 to 5	337.078.503	0	337.078.503
5 to 8	350.062.216	0	350.062.216
8 to 10	268.528.368	0	268.528.368
10 to 12	278.490.943	0	278.490.943
12 to 14	292.873.737	0	292.873.737
14 to 16	266.045.813	0	266.045.813
16 to 18	256.583.382	0	256.583.382
18 to 20	229.041.561	0	229.041.561
20 to 22	197.543.739	0	197.543.739
22 to 24	232.712.127	0	232.712.127
24 to 26	179.079.988	0	179.079.988
26 to 28	151.063.208	0	151.063.208
28 to 30	132.243.611	0	132.243.611
30 to 40	299.147.915	0	299.147.915
Greater than 40	0	0	0



B.3) Cover Pool Asset Breakdown - continued

	Retail	CRE	Total
Amortisation			
Amortising	3.100.858.126	0	3.100.858.126
Bullet	369.636.985	0	369.636.985
Other	0	0	0

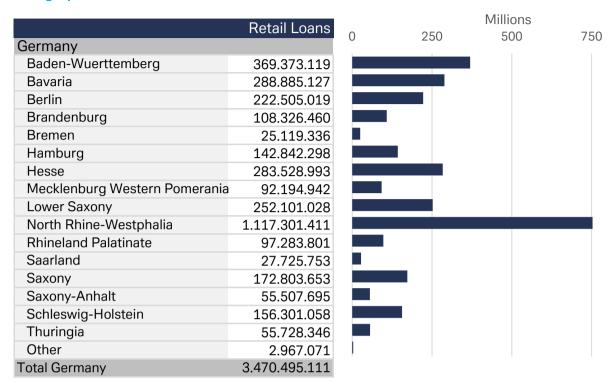
Interest Payment Frequency			
Quarterly	0	0	0
Monthly	3.470.495.111	0	3.470.495.111

Interest Rate			
1-month EURIBOR	0	0	0
3-month EURIBOR	62.311.349	0	62.311.349
6-month EURIBOR	0	0	0
12-month EURIBOR	0	0	0
1-month LIBOR	0	0	0
3-month LIBOR	0	0	0
6-month LIBOR	0	0	0
12-month LIBOR	0	0	0
ECB Base Rate	0	0	0
Standard Variable Rate	0	0	0
Other / Fixed	3.408.183.762	0	3.408.183.762

Interest Rate Type			
Fixed	3.395.671.373	0	3.395.671.373
Floating	74.823.738	0	74.823.738



B.4) Geographic Distribution of Retail Loans



C) Events in Relation to the Guarantee

Event Type (1)	Current Status
Guarantee Event occurred	No
Guarantor Event of Default occured	No



D) Counterparty Details

ISSUER Deutsche Bank AG

Taunusanlage 12

60325 Frankfurt am Main, Germany

GUARANTOR SCB Alpspitze UG

c/o Wilmington Trust

Steinweg 3-5

60313 Frankfurt am Main, Germany

TRUSTEE TMF Trustee Services GmbH

Eschenheimer Anlage 1

60316 Frankfurt am Main. Germany

FISCAL AGENT Deutsche Bank AG

Trust and Agency Services

Taunusanlage 12

60325 Frankfurt am Main, Germany

AUDITORS OF THE

ISSUER

KPMG AG

Wirtschaftsprüfungsgesellschaft The Squaire, Frankfurt Flughafen

Am Flughafen

60459 Frankfurt am Main, Germany

AUDITORS OF THE

GUARANTOR

Ernst & Young GmbH

Wirtschaftsprüfungsgesellschaft

Mergenthaler Allee 3-5 65760 Eschborn, Germany